

A guide for people with learning disabilities

## **Contents**



Page 3 Introduction



Page 4 What people like to do online



Page 5 Types of online abuse



Page 6 How to keep safe online



Page 12 Warning signs that you are not safe



Page What to do if you have a problem



Page 16 Organisations and wordbank

## Introduction



This easy read guide is about how to keep safe online including using the internet and social media.



The guide looks at different types of online abuse you can experience and what to do if you feel you are unsafe.



The guide also shows you the types of things you can do to keep safe online and warning signs that you may be experiencing online abuse.



The guide was created by the Care Management Group and CHANGE after focus groups with people supported by CMG.



# Types of online abuse



#### Discrimination

This is when someone is abusive to you because of, for example, your race, gender, age, sexuality, religion, appearance, or disability.



### Exploitation

This is when someone abuses you to get something out of it for themselves. Grooming, Matecrime, Sexting, Hacking, and financial abuse are types of exploitation.



### Psychological

This is when someone tries to effect your emotions by abusing you. Verbal abuse, Trolling, Harrassment, Stalking, Cyber bullying, and controlling behaviour are types of psychological abuse.





Be careful about email and charity scams

Set up security settings on your computer



Go online with someone you trust



How to kee

What yo

Talk to someone you know before signing up for online loans or gambling sites

Don't download anything illegally







Always log out of accounts




Install antivirus software



o safe online

u look at

Don't give out personal information



Change your passwords regularly

Don't click on links or popups if you haven't heard of the site



password:
baconandeggs99

new password:
cheeseandbiscuits42



A virtual stranger can be a risk



Keep your profile hidden and check your security settings



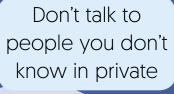
Don't send naked pictures of yourself to anyone



How to kee

Relatio

Don't accept strangers as friends









You are in control



Only add people you know

ow's it going? thanks, I saw Kat! That's exciting!



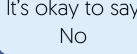
Don't give out your location e.g. snapchat



o safe online

nships

It's okay to say






Think about what you say to and about people online



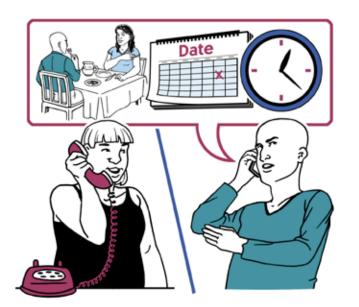
# Keeping safe on dating websites



Talk to someone in your support network and let them know if you are thinking of signing up for a dating website.



Take your time when building relationships. Remember to follow all the points on how to keep safe online and look out for warning signs that you may be unsafe.



Always let someone in your support network know if you are going to meet someone you have met on a dating website.

# Keeping your location safe



Never give out your location, your address, or where your live when you are online.



Some apps such as Snapchat let other people know your location when you are online. This can make you vulnerable.



Always hide your location on your apps and devices. If you don't how to do this ask someone you trust to help you.

To hide your location on snapchat follow these instructions:

https://support.snapchat.com/en-GB/article/location-snap-map





Someone you don't know giving you lots of complements

Strangers from abroad talking to you



Someone you don't know asking to be your girlfriend or boyfriend



Warning sig

are no

Strangers talking about your friends or family when you don't know them

Strangers asking you to send them photos or videos







Strangers asking you for things like money



Strangers asking to meet in a private place



Private messages from strangers



ns that you

ot safe

Suspicious emails in your inbox

Strangers asking you lots of personal questions





# What to do if you have a problem



#### Come offline

If you feel unsafe online or are experiencing abuse come offline until the issue is resolved.



### Report it

If you are on a social media site such as facebook or twitter report any abusive behaviour.



#### Block it

Block any abusive people on all your devices, on social media, and block any abusive emails as spam.









#### Talk to someone you trust

Talk to someone in your support network that can help you deal with what is happening. This could be a support worker, friend or family member.

### Contact the police

If you are experiencing abuse online contact the police about the issue.

#### Keep any evidence

Don't immediately delete any messages, emails, photos or videos you get. Keep them as you may be able to use them as evidence of the abuse.

#### Contact other organisations

There are organisations that may be able to help you and give you advice. There is a list on the next page.

# Organisations to contact

Hatecrime UK

Tel: 0808 802 1155

www.stophateuk.org/report-learning-disability-hate-crime/

Bullying UK

Tel: 0808 800 2222

www.bullying.co.uk/cyberbullying/

Child exploitation and online protection command

www.ceop.police.uk/safety-centre/

Truevision

Local Police Tel: 101

www.report-it.org.uk/home

Samaritans

Tel: 116 123

www.samaritans.org

Safer Net

Tel: 0300 123 2040

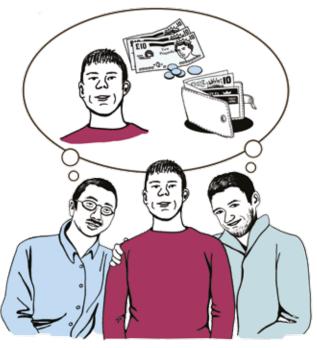
www.safernet.org.uk/for-people-with-ld

## Wordbank



## Grooming

Grooming is when someone builds a relationship with you so they can take advantage of you.



#### Mate Crime

Mate Crime is when someone pretends to be your friend so they can abuse you.



## Sexting

Sexting is sending sexual messages, photos or videos by mobile phone.

## Wordbank



## Cyberbullying

Cyberbullying is bullying behaviour that happens online or over electronic devices.



## Trolling

Trolling is posting offensive or abusive messages on social media sites to anger someone.



## Stalking

Stalking is when someone follows what you are doing without you knowing.

Thank you to everyone who attended the focus groups and shared their experiences so this guide could be produced.





Keeping

Safe

**Online** 

A guide for people with learning disabilities

